



ANALYZING WORKPLACE INJURIES

Administrative and Support and Waste Management and Remediation Services Industry

To reduce workplace injuries and fatalities, we must understand when, why and how they happen. Having this data on hand will allow businesses in hazardous industries to target problem areas and initiate solutions to reduce workplace accidents.

The Administrative and Support and Waste Management and Remediation Services (ASWMRS) sector is comprised of establishments performing support activities for the day-to-day operations of other organizations. The establishments in this sector specialize in one or more support activities and provide services to clients in a variety of industries and, in some cases, to households. Activities performed include: office administration, hiring and placing of personnel, document preparation and similar clerical services, solicitation, collection, security and surveillance services, cleaning, and waste disposal services.

MOST INJURY INCIDENTS IN THE ASWMRS INDUSTRY OCCURRED:















at **Noon**

Monday

April

on Multiple Body Parts

tiple Parts M

to Males within **20-29 Age Group**

St. Louis County

RANKED #7* OUT OF 16 IN THE MOST WORKPLACE FATALITIES

*Tied with 3 other industries

TOP 6 INDUSTRIES IN WORKPLACE FATALITIES:

Construction 11

Transp. & Warehousing 11

Public Administration 10

Manufacturing 8

Retail Trade 6

Wholesale Trade 6

INJURY INCIDENTS

3,083 Injury Incidents89,335 Total Incidents in All Industries

FATALITIES

5 ASWMRS Fatalities
B1 Total Fatalities in All Industries

LOST TIME INCIDENTS

312 Lost Time Incidents7,571 Total of All Lost Time Incidents

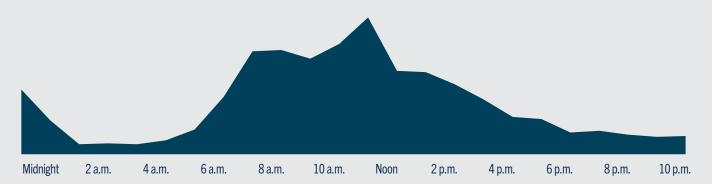
^{*}In 2023, industry data reports were updated to go by date of injury vs. date reported to the Missouri Department of Labor and Industrial Relations.

As such, prior versions of this form should not be compared to this current version as the data sets are not the same.

LS-76 (03-25) AI

INJURY INCIDENTS BY TIME OF DAY

Most ASWMRS incidents occured during the Noon hour.

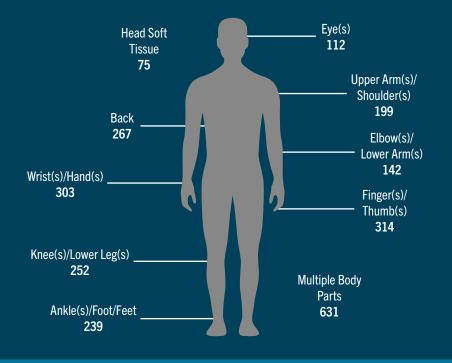


INJURY INCIDENTS BY DAY OF THE WEEK Most ASWMRS incidents occured on a Monday.

S	М	T	W	T	F	S
123	621	595	581	498	469	196

TOP 10 INJURY INCIDENTS BY BODY PART

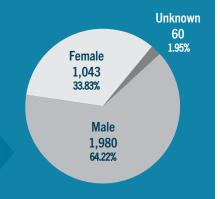
In ASWMRS, Multiple Body Parts was the category with the highest number of injury incidents.



INJURY INCIDENTS BY GENDER In ASWMRS, males had almost two times more incidents than females.

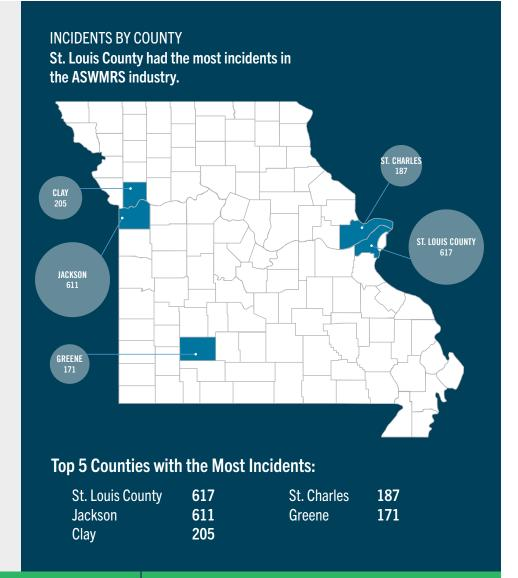
INJURY INCIDENTS BY MONTH Most ASWMRS injury incidents occured in April.

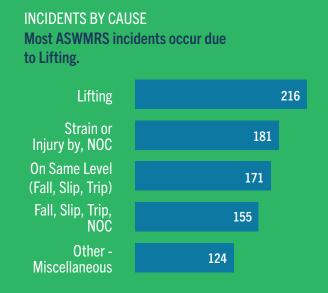




INCIDENTS BY AGE GROUP
The 20-29 age group had
the highest number of injury
incidents in ASWMRS.

AGE Group	ASWMRS	ALL Industries
10-15	0	44
16-19	82	3,721
20-29	871	22,655
30-39	750	19,637
40-49	573	16,441
50-59	473	15,870
60-69	272	9,338
70-79	56	1,477
80-89	5	141
90+	0	6
Unknown	0	5







If you have served on active duty in the Armed Forces of the United States and would like information about veterans' services and benefits, please complete the survey here: mvc.dps.mo.gov/MoVeteransInformation/Survey/DOLIR TDD/TTY: 800-735-2966 Relay Missouri: 711

This information represents data collected by the Missouri Department of Labor and Industrial Relations to aid in reducing workplace incidents and fatalities. It may include incidents that occurred in other states. Due to statutory reporting requirements, all injuries with a date of injury in 2024 may not have been reported as of the date the data was analyzed due to reporting lag. No personal information has been shared or released in the creation of this resource. Missouri Department of Labor and Industrial Relations is an equal opportunity employer/program. TDD/TTY: 800-735-2966 Relay Missouri: 711

LS-76-3 (03-25) AI